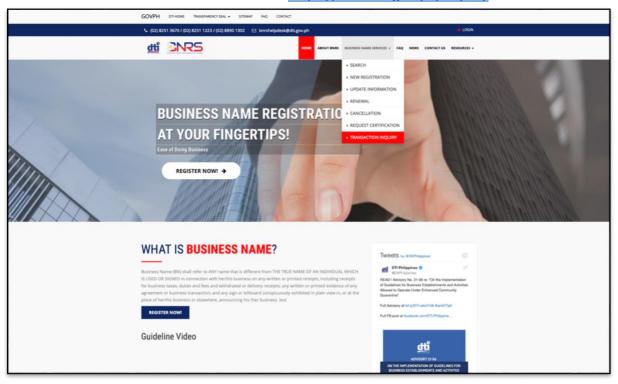



Payment Instruction



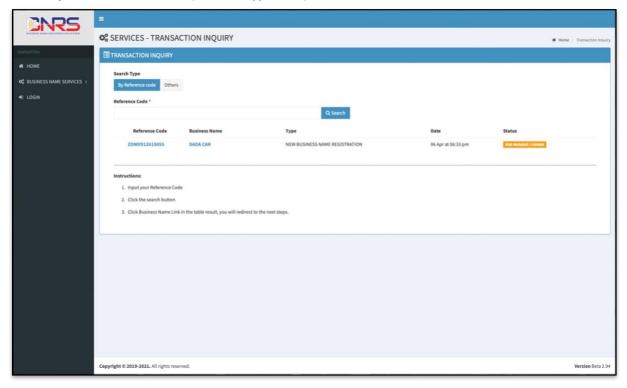
1. To Pay your pending transaction via 7-Eleven. First, go to the "<u>Transaction Inquiry</u>" module under the Business Name Services - https://bnrs.dti.gov.ph/inquiry.



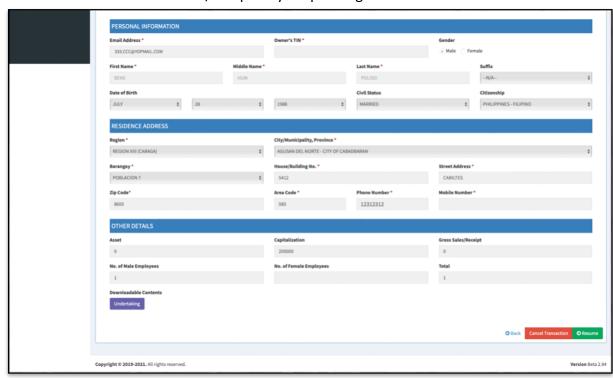
2. Confirm your agreement to the Terms and Conditions of the registration by clicking *"I Agree"*



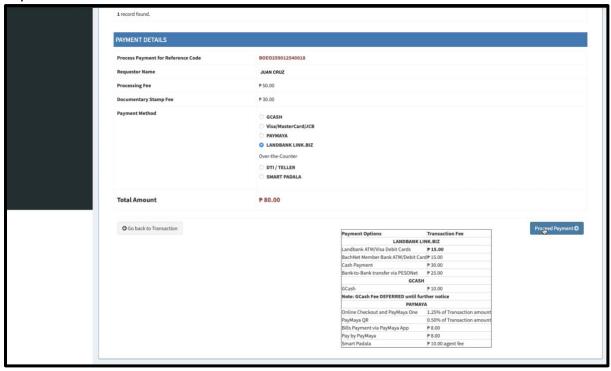
3. Type the Reference Code of your transaction and click "Search" button. You may then click on your business name (in blue hyperlink)



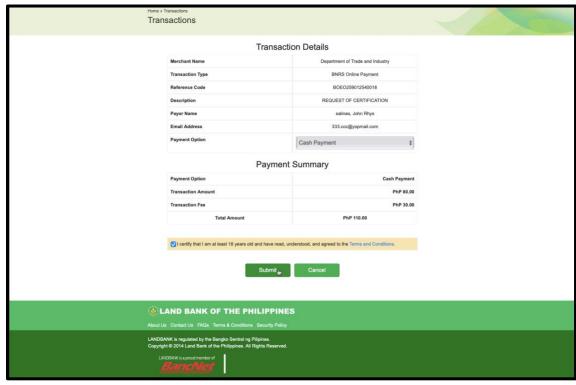
4. You will be directed to the "Transaction Summary" page. Scroll down the page and click on the "Resume" button to edit/complete your pending transaction.




5. Select "LANDBANK LINK.BIZ" from the Payment Method list and Click the "Proceed Payment" Button.



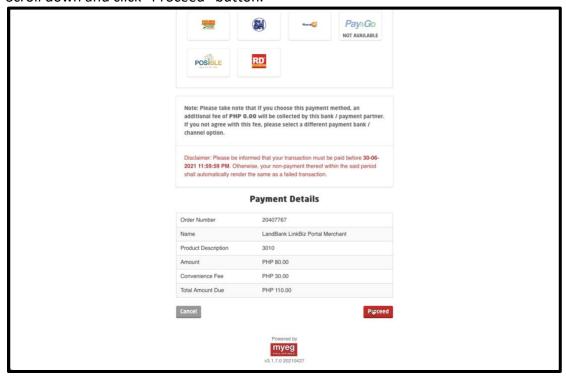
6. You will be direct to the Landbank page, in this page, please select "Cash Payment" in the Payment Option. Click the check box "I certify that I am at least 18 years old......" and click the "Submit" button.



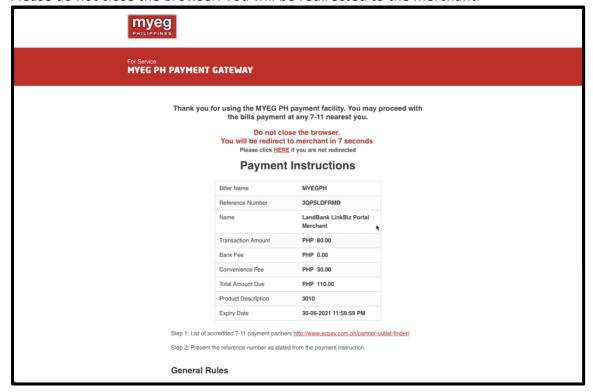
7. You will be direct to the MYEG PH page. On this page please select the "7-Eleven"



8. Scroll down and click "Proceed" button.



9. Please do not close the browser. You will be redirected to the merchant.



10. Please take note of the General Rules.

Step 1: List of accredited 7-11 payment partners http://www.ecpay.com.ph/partner-outlet-finder/

Step 2: Present the reference number as stated from the payment instruction.

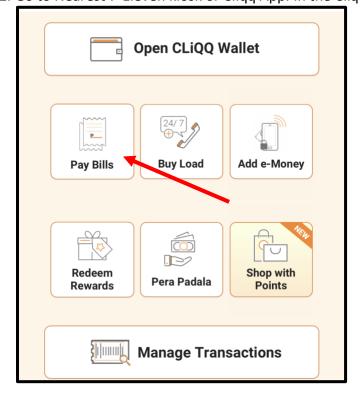
General Rules

- 1. Teller will only accept CASH payments.
- 2. Customer needs to pay the EXACT amount indicated above. Any excess amount shall be forfeited and payments made with less than the amount indicated will not be processed.
- 3. In case you mistakenly made a short payment, you should contact us immediately using the following support channels support@myeg.ph , +632 8395 4036, +63 968 621 1441, +63 936 148 2679 . NEVER attempt to correct the issue by making another bills payment using the same Reference Number.
- 4. If you are paying multiple reference number transactions, you should pay it separately for each reference number. These transactions should not be paid into a single transaction.
- 5. Any product-specific concern and inquiries, customer should contact the merchant directly.


11. After a few seconds, the details of your Transaction will be displayed. Please take note of your Pending transaction information **Reference Number and Total Amount.**



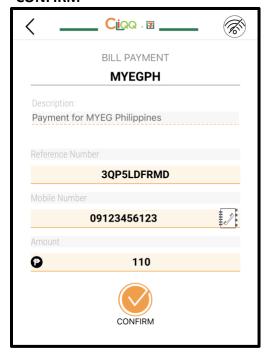
12. Go to Nearest 7-Eleven kiosk or Cliqq App. In the Cliqq app, tap the "Pay Bills"



13. Search for the "MYEGPH"



14. Please encode the **Reference Number**, **Mobile Number** and **Total Amount**. And tap "CONFIRM"



15. It will generate a Barcode. Present this Barcode to the Cashier.

